# The Annual Quality Assurance Report (AQAR) of the IQAC

(for the year 2014-15)

All NAAC accredited institutions will submit an annual self-reviewed progress report to NAAC, through its IQAC. The report is to detail the tangible results achieved in key areas, specifically identified by the institutional IQAC at the beginning of the academic year. The AQAR will detail the results of the perspective plan worked out by the IQAC. (*Note: The AQAR period would be the Academic Year. For example, July 1, 2012 to June 30, 2013*)

# 1. Details of the Institution GOVT. M.M.R. P.G. COLLEGE 1.1 Name of the Institution CHAMPA (C.G.) JAGDALLA 1.2 Address Line 1 WARD NO.-21 Address Line 2 CHAMPA City/Town **CHHATTISGARH** State 495671 Pin Code gpgc\_cph@yahoo.com Institution e-mail address 07819-201262 Contact Nos. DR. Y.N. JHA Name of the Head of the Institution: Tel. No. with STD Code: 07819-201262 Mobile: 09425229884

Name of the IQAC Co-ordinator:

DR. B.D. Diwan

Mobile:

9425230676

IQAC e-mail address:

diwan\_bd@yahoo.co.in

### 1.3 NAAC Track ID (For ex. MHCOGN 18879) CHCOGN13114

1.4 Website address:

www.gmmrcg.co.in

Web-link of the AQAR:

http://www.gmmrcg.co.in/ AQAR201213.doc

For ex. http://www.ladykeanecollege.edu.in/AQAR201213.doc

#### 1.5 Accreditation Details

Sl. No.	Cycle	Grade	CGPA Year of V	Validity	
SI. INO.	Cycle	Grade	COFA	Accreditation	Period
1	1 <sup>st</sup> Cycle	В	72.8	Feb. 2007	2012
2	2 <sup>nd</sup> Cycle	-	-	-	-
3	3 <sup>rd</sup> Cycle	-	-	-	-
4	4 <sup>th</sup> Cycle	-	-	-	-

1.6 Date of Establishment of IQAC :

DD/MM/YYYY

25.02.2013

1.7 AQAR for the year (for example 2010-11)

2014-2015

*1.8* Details of the previous year's AQAR submitted to NAAC after the latest Assessment and Accreditation by NAAC ((*for example AQAR 2010-11submitted to NAAC on 12-10-2011*)

i.	AQAR_	20011-12 - Nil		(DD/MM/YYYY)
ii.	AQAR_	20012-13 - Nil		(DD/MM/YYYY)
iii.	AQAR_	2013-14 - Nil	01.03.2014	(DD/MM/YYYY)
iv.	AQAR_	2014-15 - Nil		_(DD/MM/YYYY)

1.9 Institutional Status	
University	State Central Deemed Private
Affiliated College	Yes 🔽 No
Constituent College	Yes No 🔽
Autonomous college of UGC	Yes No 🔽
Regulatory Agency approved I	nstitution Yes No
(eg. AICTE, BCI, MCI, PCI, N	CI)
Type of Institution Co-educ	cation v Men Women
Urban	Rural Tribal
Financial Status Grant	-in-aid $\checkmark$ UGC 2(f) $\checkmark$ UGC 12B $\checkmark$
Grant-ir	a-aid + Self Financing Totally Self-financing
1.10 Type of Faculty/Programme	
Arts Science	e Commerce Law PEI (Phys Edu)
TEI (Edu) Enginee	ring Health Science Management
Others (Specify)	Nil
1.11 Name of the Affiliating Univ	Persity (for the Colleges)

BILASPUR (C.G.)

### 1.12 Special status conferred by Central/ State Government-- UGC/CSIR/DST/DBT/ICMR etc

Autonomy by State/Central Govt. / University	-	
University with Potential for Excellence	-	UGC-CPE -
DST Star Scheme	-	UGC-CE -
UGC-Special Assistance Programme	-	DST-FIST -
UGC-Innovative PG programmes	-	Any other ( <i>Specify</i> ) -
UGC-COP Programmes	-	

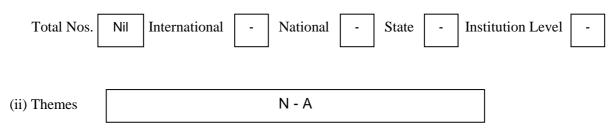
# 2. IQAC Composition and Activities

2.1 No. of Teachers	05
2.2 No. of Administrative/Technical staff	02
2.3 No. of students	05
2.4 No. of Management representatives	-
2.5 No. of Alumni	04
2. 6 No. of any other stakeholder and	03
community representatives	
2.7 No. of Employers/ Industrialists	01
	[]
2.8 No. of other External Experts	02
2.9 Total No. of members	23
2.10 No. of IQAC meetings held	04

2.11 No. of meetings with various stakehol	ders:	No.	1	Faculty	1	
Non-Teaching Staff Students	1	Alumni	1	Others	-	
2.12 Has IQAC received any funding from UGC during the year? Yes No						
If yes, mention the amount	N	lil			•	

2.13 Seminars and Conferences (only quality related)

(i) No. of Seminars/Conferences/ Workshops/Symposia organized by the IQAC



2.14 Significant Activities and contributions made by IQAC

Sports Oriented Competition programme	State Label Chase Competition Organised in
must be Organised in College Campus	College Campus
More Sports Event must be added	Special Coaching Provided to athletics selected for State label Competition
More Publication work must be added	Book published by library science department
Effort towards greenery conciseness	Plantation programme carried out by College Staff & Students

### 2.15 Plan of Action by IQAC/Outcome

The plan of action chalked out by the IQAC in the beginning of the year towards quality

enhancement and the outcome achieved by the end of the year  $\ast$ 

Plan of Action	Achievements
Introducing caching classes after class room studies.	Needy student shorted out and provided extra coaching classes
Proposal made to procure more title and books of English medium in library.	Books procured in library
Proposal made to upgrade laboratories condition	Up gradation work is steel going on.
Proposal made to take necessary stapes to full fill vacancy	Proposal sent to Govt. for recruitment for hostel staff.
Proposal made to provide hostel facility to the needy students	In process

\* Attach the Academic Calendar of the year as Annexure.

2.16 Whether the AQAR was placed in statutory body	Yes	No 🔄
Management Syndicate	Any other body	$\checkmark$
Provide the details of the action taken		
Efforts were made to fulfil the sugesion	IS OF PEER TEAN	N

# **Criterion – I**

# 1. Curricular Aspects

Level of the Programme	Number of existing Programmes	Number of programmes added during the year	Number of self-financing programmes	Number of value added / Career Oriented programmes
PhD	00	00	00	00
PG	08	00	04	08
UG	07	00	02	07
PG Diploma	01	00	01	01
Advanced Diploma	00	00	00	00
Diploma	00	00	00	00
Certificate	00	00	00	00
Others	00	00	00	00
Total	16	00	07	16
Interdisciplinary	00	00	00	00
Innovative	00	00	00	00

#### 1.1 Details about Academic Programmes

1.2 (i) Flexibility of the Curriculum: CBCS/Core/Elective option / Open options (ii) Pattern of programmes:

Pattern	Number of programmes
Semester	-
Trimester	-
Annual	16

1.3 Feedback from stakeholders*	Alumni	< □	Parents	✓ 🗌	Employers		Students	◄ 🗆	
(On all aspects)									
Mode of feedback :	Online		Manual	✔ []	Co-operating	g scho	ools (for PI	EI)	

\*Please provide an analysis of the feedback in the Annexure

1.4 Whether there is any revision/update of regulation or syllabi, if yes, mention their salient aspects.

N/A

1.5 Any new Department/Centre introduced during the year. If yes, give details.

N/A

# **Criterion – II**

# 2. Teaching, Learning and Evaluation

2.1 Total No. of	Total	Asst.	Professors	Asso	ociate P	rofessors	Pro	ofessors	Oth	ers
permanent faculty	15	15		00			00		00	
2.2 No. of permanent faculty	with Ph.	D.	13	1					•	
2.3 No. of Faculty Positions Recruited (R) and Vacant (V)	Dr	sst. ofessors	Associa Profess		Profe	essors	Other	'S	Total	
during the year	R	V	R	V	R	V	R	V	R	V
	14	4 04	00	00	00	06	00	00	14	10

2.4 No. of Guest and Visiting faculty and Temporary faculty 03

07

00

2.5 Faculty participation in conferences and symposia:

No. of Faculty	International level	National level	State level
Attended		2	2
Presented papers		2	2
Resource Persons		-	-

2.6 Innovative processes adopted by the institution in Teaching and Learning:

Modern methods are introduced in teaching.

2.7 Total No. of actual teaching days during this academic year

188

As per University rule

Double Valuation, Photocopy, Online Multiple Choice Questions)
2.9 No. of faculty members involved in curriculum restructuring/revision/syllabus development

the Institution (for example: Open Book Examination, Bar Coding,

By University

as member of Board of Study/Faculty/Curriculum Development workshop

2.10 Average percentage of attendance of students

2.8 Examination/ Evaluation Reforms initiated by

### 2.11 Course/Programme wise

distribution of pass percentage :

Title of the Programme	Total no. of students		I	Division		
Tiogramme	appeared	Distinction %	I %	II %	III %	Pass %
B.A.	467	00	15	50	35	67%
B.Sc.	469	00	08	52	40	85%
B.COM.	214	00	14	56	30	72%
M.A. ENGLISH	11	00	30	55	20	82%
M.A. Sociology	26	00	10	55	35	62%
M.A. History	14	00	00	50	50	92%
M.A. Poli. Sc.	38	00	00	48	52	52%
M.A. Economics	20	00	16	25	57	68%
M.S.W.	86	00	40	35	25	80%
M.Sc. Maths	10	00	50	20	30	80%
M.Sc. Chemistry	38	00	42	33	25	90%
M.Com.	52	00	55	30	15	90%
P.G.D.C.A.	52	00	50	25	25	90%
	1497					

2.12 How does IQAC Contribute/Monitor/Evaluate the Teaching & Learning processes :

On the basis of feedback

2.13 Initiatives undertaken towards faculty development

Faculty / Staff Development Programmes	Number of faculty benefitted
Refresher courses	01
UGC – Faculty Improvement Programme	01
HRD programmes	NIL
Orientation programmes	02
Faculty exchange programme	NIL
Staff training conducted by the university	NIL
Staff training conducted by other institutions	NIL
Summer / Winter schools, Workshops, etc.	01
Others	NIL

2.14 Details of Administrative and Technical staff

Category	Number of Permanent Employees	Number of Vacant Positions	Number of permanent positions filled during the Year	Number of positions filled temporarily
Administrative Staff	01	00	00	00
Technical Staff	19	03	00	00

## **Criterion – III**

# 3. Research, Consultancy and Extension

3.1 Initiatives of the IQAC in Sensitizing/Promoting Research Climate in the institution

Teaching staff were motivated for research work and participation in seminar, orientation & refresher programme.

#### 3.2 Details regarding major projects

	Completed	Ongoing	Sanctioned	Submitted
Number	NIL	NIL	NIL	NIL
Outlay in Rs. Lakhs	N.A.	N.A.	N.A.	N.A.

#### 3.3 Details regarding minor projects

	Completed	Ongoing	Sanctioned	Submitted
Number	01	-	01	01
Outlay in Rs. Lakhs	1.40	-	1.40	-

#### 3.4 Details on research publications

	International	National	Others
Peer Review Journals	-	02	-
Non-Peer Review Journals	-	-	02
e-Journals	-	-	-
Conference proceedings	-	03	-

3.5 Details on Impact factor of publications:

```
h-index
Range
                Average
```

Nos. in SCOPUS

3.6 Research funds sanctioned and received from various funding agencies, industry and other organisations

Nature of the Project	Duration Year	Name of the funding Agency	Total grant sanctioned	Received
Major projects	N.A.	N.A.	N.A.	N.A.
Minor Projects	18 month	UGC	3.00 lakhs	3.00 lakhs
Interdisciplinary Projects	NIL	NIL	NIL	NIL
Industry sponsored	NIL	NIL	NIL	NIL
Projects sponsored by the University/ College	NIL	NIL	NIL	NIL
Students research projects (other than compulsory by the University)	NIL	NIL	NIL	NIL
Any other(Specify)	NIL	NIL	NIL	NIL
Total	NIL	NIL	NIL	NIL

3.7 No. of books published i) With ISBN No. Chapters in Edited Books NIL NIL ii) Without ISBN No. 02 3.8 No. of University Departments receiving funds from N.A UGC-SAP DST-FIST CAS N.A. N.A. DBT Scheme/funds N.A DPE N.A 3.9 For colleges CPE DBT Star Scheme Autonomy NIL NIL NI INSPIRE CE Any Other (specify) NIL NIL JBS 3.10 Revenue generated through consultancy NIL 3.11 No. of conferences Level International National State University College Number NIL 01 NIL NIL NIL organized by the Institution Sponsoring N.A. UGC N.A. N.A. N.A. agencies 3.12 No. of faculty served as experts, chairpersons or resource persons 02 3.13 No. of collaborations International National Any other NIL NIL NIL

3.14 No. of linkages created during this year

#### 3.15 Total budget for research for current year in lakhs :

From Funding agency	UGC	From Management of University/College	NIL
Total	1.40		

3.16 No.	of patents	received	this year

Type of Patent		Number
National	Applied	NIL
	Granted	NIL
International	Applied	NIL
	Granted	NIL
Commercialised	Applied	NIL
	Granted	NIL

3.17 No. of research awards/ recognitions received by faculty and research fellows Of the institute in the year

Total	International	National	State	University	Dist	College
-	-	-	-	-	-	-

3.18 No. of faculty from the Institution who are Ph. D. Guides and students registered under them

3.19 No. of Ph.D. awarded by faculty from the Institution

3.20 No. of Research scholars receiving the Fellowships (Newly enrolled + existing ones)

02

09

JRF	NIL	SRF	NIL	Project Fellows	NII	Any other	NII	
		l l		5		2		

University level

National level

3.21 No. of students Participated in NSS events:

3.22 No. of students participated in NCC events: NA University level State level National level International level

NIL

NIL



State level

International level

NIL

NIL

3.23 No. of Awards won in NSS:

	University level	NIL         State level	NIL
	National level	NIL         International level	NIL
3.24 No. of Awards won in NCC: N	NA		
	University level	State level	_
	National level	International level	
3.25 No. of Extension activities organi	zed		
University forum NIL	College forum 02		
NCC	NSS 02	Any other 03	

3.26 Major Activities during the year in the sphere of extension activities and Institutional Social Responsibility

• Lecture on leprosy and AIDS eradication, Tree Plantation Programme, Sanitation programme in college campus by NSS Students, Health Check-up and blood donation camp and cultural programme were organized in the college.

# Criterion – IV <u>4.</u> Infrastructure and Learning Resources

4.1 Details of increase in infrastructure facilities:

Facilities	Existing	Newly created	Source of Fund	Total
Campus area	10 acres	00	Govt.	10 acres
Class rooms	15 rooms	05 room	Govt.	20 rooms
Laboratories	04 rooms	00	Govt.	04 rooms
Seminar Halls	01 hall	00	Govt.	01 hall
No. of important equipments purchased $(\geq 1-0 \text{ lakh})$ during the current year.	351	45	U.G.C. J.B.S.	18.86 lakh
Value of the equipment purchased during the year (Rs. in Lakhs)	58703	58614	U.G.C.	117317
Others (Computer)	43257	28020	UGC And	71277
	11	-	JBS	18.85 lakh

#### 4.2 Computerization of administration and library

Computerisation work is in progress.

4.3 Library services:

	Ex	isting	New	ly added	To	otal
	No.	Value	No.	Value	No.	Value
Text Books	21755	20.70 lakh	214	56575	21969	21.27 lakh
Reference Books	-	-	-	-	-	-
e-Books	-	-	-	-	-	-
Journals	08	14260	-	-	08	14260
e-Journals	-	-	-	-	-	-
Digital Database	-	-	-	-	-	-
CD & Video	05	-	-	-	05	-
Others (specify)	Library au	tomation in pro	ocess			

#### 4.4 Technology up gradation (overall)

	Total Computers	Computer Labs	Internet	Browsing Centres	Computer Centres	Office	Depart- ments	Others
Existing	50	01	01	03	02	01	01	NIL
Added	10	NIL	NIL	NIL	NIL	NIL	NIL	NIL
Total	60	01	01	03	02	01	01	NIL

4.5 Computer, Internet access, training to teachers and students and any other programme fortechnology upgradation (Networking, e-Governance etc.)

Computer and internet facilities are availed by the student staff and office as per their need.

- 4.6 Amount spent on maintenance in lakhs :
  - i) ICT
  - ii) Campus Infrastructure and facilities
  - iii) Equipments
  - iv) Others (Library)

-	
-	
-	
-	

# **Criterion** – V 5. Student Support and Progression

5.1 Contribution of IQAC in enhancing awareness about Student Support Services

Sanitary camp and campaign were held in the college campus. Electoral voting campaign was organised.

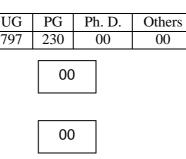
5.2 Efforts made by the institution for tracking the progression

Institution got positive response on above cited efforts.

5.3 (a) Total Number of students

(b) No. of students outside the state

(c) No. of international students



00

	No	%	
Men		-	Women

No	%
-	-

		L	ast Yea	ır				This	s Year		
General	SC	ST	OBC	Physically Challenged	Total	General	SC	ST	OBC	Physically Challenged	Total
143	182	149	686	-	1160	189	243	207	858	-	1497

Demand ratio - 1:1.5 Dropout % - 26.90%

5.4 Details of student support mechanism for coaching for competitive examinations (If any)

Special attention is given on week and brilliant student to upgrade there level of knowledge to make them able for competition.

No. of students beneficiaries

|--|

5.5 No. of students qualified in these examinations

NET	Nil	SET/SLET	Nil	GATE	NIL	CAT	NIL
IAS/IPS etc	NIL	State PSC	01	UPSC	NIL	Others	10

5.6 Details of student counselling and career guidance

Carrier counselling cell is framed here and carrier counselling programme is organised on special occasion. Vacancy position in various department as well as private concern is come to notice of student by this cell.

No. of students benefitted



5.7 Details of campus placement


	Off Campus		
Number of Organizations Visited	Number of Students Participated	Number of Students Placed	Number of Students Placed
NIL	NIL	NIL	10

#### 5.8 Details of gender sensitization programmes

Women awareness committee is constituted for gender sensitization purpose.

#### 5.9 Students Activities

5.9.1 No. of students participated in Sports, Games and other events



#### 5.10 Scholarships and Financial Support

	Number of students	Amount
Financial support from institution	01	1000.00
Financial support from government	1300	34.52 lakh
Financial support from other sources	NIL	NIL
Number of students who received International/ National recognitions	NIL	NIL

#### 5.11 Student organised / initiatives

Fairs	: State/ University level	NIL	National level	NIL	International level	NIL
Exhibition	n: State/ University level	NIL	National level	NIL	International level	NIL
5.12 No. of social initiatives undertaken by the students 03						
5.13 Major grievances of students (if any) redressed:			NIL			

# **Criterion – VI**

# 6. Governance, Leadership and Management

6.1 State the Vision and Mission of the institution

### <u>Vision</u>

To build enriched socially responsible citizens and leaders through quality higher education.

#### **Mission**

- 1. To provide the best resources to impart the highest quality education.
- 2. To provide opportunities to the students for practical exposure to meet the challenges of global competency.
- 3. To provide value based education for Nation building.
- 4. To provide creativity, leadership training and placement.

6.2 Does the Institution has a management Information System

Yes.

- 6.3 Quality improvement strategies adopted by the institution for each of the following:
  - 6.3.1 Curriculum Development

As per university.

6.3.2 Teaching and Learning

Audio visual system of learning is introduced, Spot visit method is applying here.

6.3.3 Examination and Evaluation

As per university norms. Apart from university, quarterly, half-yearly and pre annual examination is organized.

6.3.4 Research and Development

Minor research programmes are organising here through U.G.C. Funding.

Teachers participation in refresher and orientation programme is also going on.

6.3.5 Library, ICT and physical infrastructure / instrumentation

Computerisation of library is in progress. Gym-hall with necessary instrument is working for the students.

6.3.6 Human Resource Management

Some persons are recruited in vacant post by the Janbhagidari sammity according to need of the college.

6.3.7 Faculty and Staff recruitment

Permanent faculty and staff recruitment is made by state government.

#### 6.3.8 Industry Interaction / Collaboration

NIL

#### 6.3.9 Admission of Students

1150 students are admitted in UG programmes and 348 students are admitted in PG programmes.

6.4 Welfare	Teaching	Canteen, library, Notice board and sports facilities.
schemes for	Non teaching	Canteen, library, Notice board and sports facilities.
	Students	Scholarship, canteen, library, Notice board and sports facilities.
6.5 Total corpus fu	and generated	IL

6.6 Whether annual financial audit has been done

Yes √ No	Yes	$\checkmark$	No	
----------	-----	--------------	----	--

#### 6.7 Whether Academic and Administrative Audit (AAA) has been done?

Audit Type	External		Internal	
	Yes/No	Agency	Yes/No	Authority
Academic	No	NIL	Yes	College Staff
Administrative	No	NIL	Yes	College Staff

Yes

Yes

6.8 Does the University/ Autonomous College declares results within 30 days?

For UG Programmes

No	1

For PG Programmes



 $\sqrt{}$ 

6.9 What efforts are made by the University/ Autonomous College for Examination Reforms?

N/A

6.10 What efforts are made by the University to promote autonomy in the affiliated/constituent colleges?

N/A

6.11 Activities and support from the Alumni Association

Regular meeting is organized and important suggestion is received through Alumni Association.

6.12 Activities and support from the Parent – Teacher Association

Active parent teachers meeting is held on need basis. Parents are helpful in exercising college rule and maintaining discipline.

6.13 Development programmes for support staff

Office staff has been participated in accounts training organized by Govt.

6.14 Initiatives taken by the institution to make the campus eco-friendly

Tree plantation programme is organized every year lecture series of prominent personality is arranged on environmental subjects.

# **Criterion – VII**

## 7. Innovations and Best Practices

7.1 Innovations introduced during this academic year which have created a positive impact on the functioning of the institution. Give details.

Quarterly exam and unit test organized for students by the institution.

Tablet PC have been distributed amongs students of final years to enhance there computer and electronic knowledge.

7.2 Provide the Action Taken Report (ATR) based on the plan of action decided upon at the beginning of the year

Quarterly exam and unit test were proposed and performed accordingly. 75 % attendance was made mandatory for all students and found fulfilled. Electronic based teaching methodology were adopted and used in classroom. Book reading facilities for all students were proposed and found up to marks. Active participation of students in sports event were proposed and achieved.

7.3 Give two Best Practices of the institution (please see the format in the NAAC Self-study Manuals)

Introduction of lesson plan for effective planning of delivery of curriculum.

Effective practice of tutor-ward system.

\*Provide the details in annexure (annexure need to be numbered as i, ii,iii)

#### 7.4 Contribution to environmental awareness / protection

Tree planning programme organized by the institution.

Tree guard were provided for the planted tree.

Weekly sanitation programmes were organized by NSS authority to keep campus pollution free and environmental healthy.

Yes

Efforts were made for solid west management.

7.5 Whether environmental audit was conducted?

√ I	No
-----	----

7.6 Any other relevant information the institution wishes to add. (for example SWOT Analysis)

Boundary wall in Girls Hostel surrounding is required and setup for administrative staff is also required.

First add facility for health centre is also required.

Well furnished playground for indoor sports is our necessity.

## **<u>8. Plans of institution for next year</u>**

75% and above attendance for students.

More than 188 working days in coming session.

Tree plantation programme in surrounding vacant area.

Commencement of girls hostel for women's students.

Five classrooms for students to be opened in next year.

Name - Dr.V.K.SHARMA

Name Dr.Y.H.JHA

Signature of the Coordinator, IQAC

Frite Signature of the Chairperson, IQAC

\*\*\*